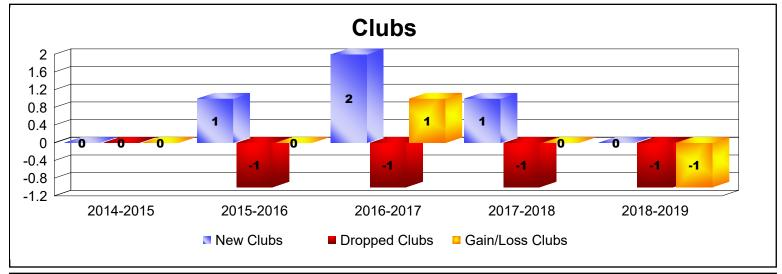
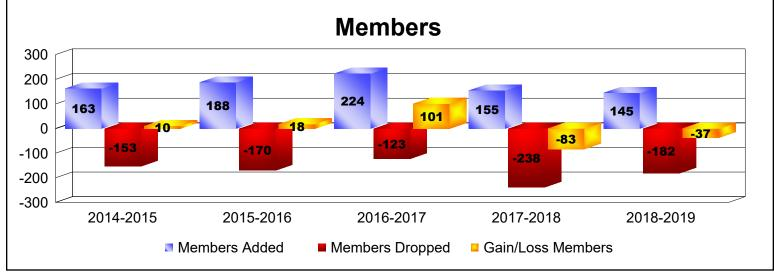
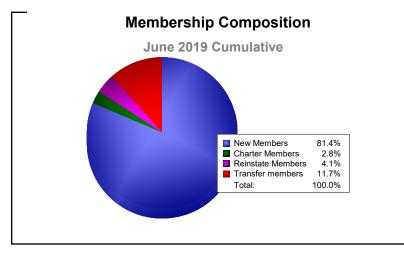
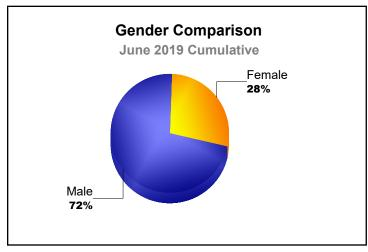
District 5M 5 As of June 2019 Cumulative

Year	New Clubs	Dropped Clubs	Gain/ Loss Clubs	New Members	Charter Members	Reinstate Members	Transfer Members	Total Member Added	Total Members Dropped	Gain/ Loss Members
2014-2015	0	0	0	145	2	5	11	163	-153	10
2015-2016	1	-1	0	143	25	10	10	188	-170	18
2016-2017	2	-1	1	169	44	3	8	224	-123	101
2017-2018	1	-1	0	96	21	29	9	155	-238	-83
2018-2019	0	-1	-1	118	4	6	17	145	-182	-37
Average	1	-1	0	134	19	11	11	175	-173	2









MBR0065 Page 1 of 1 10/23/2019 1:29:16PM